
JOHN EBNEZAR CBS Handbooks in Orthopedics and Fractures

VIII Common Orthopedic Problems



- 86 Low Backache
- 87 Osteogrthritis
- 88 Common Neck Pain
- 89 Common Upper Limb Pain
- 90 Osteoporosis
- 91 Foot Pain
- 92 Rheumatoid Arthritis

This subseries, comprising 7 titles, deals with common orthopedic problems of public health importance. These problems affect every person across the globe, irrespective of nationality. They are difficult to treat and the best way to tackle these are to educate the people on prevention. The books in this subseries are expected to inform and educate the general clinicians also.

The Books in the Series

The 103 books series covering the orthopedic problems of public health importance aims to inform, enlighten and educate the readers about various aspects of orthopedic problems. Volumes in the series will help them immensely in getting the right knowledge directly from an experienced specialist.

Highlights of the books


- Written in simple and lucid language
- Well drawn illustrations and line graphics
- Appropriate clinical photographs given wherever necessary
- Relevant X-rays
 Short summaries
 Anecdotes

These books have ubiquitous utility and usage and can be useful to the undergraduate medical students, doctors from all disciplines of medicine and surgery, postgraduate students in orthopedics, orthopedic surgeons, physiotherapists, practitioners in alternative systems of medicine, rehabilitation specialists, and most importantly the common/lay persons, catering to a wide spectrum of readers.

A large part of the series will be useful in particular to all those clinicians who work in small towns or remote areas with minimum infrastructure: They can use each book as a ready-reckoner to counsel and manage their patients.

Titles on yoga therapy bridge the gap between the modern and the traditional disciplines of medicine.

IX Yoga Therapy in Common Orthopedic Problems



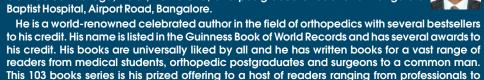
- 93 Yoga Therapy for Low Backache
- 94 Yoga Therapy for Knee Pain
- 95 Yoga Therapy for Neck Pain96 Yoga Therapy for Osteoporosis
- 97 Yoga Therapy for Frozen Shoulder
- 98 Yoga Therapy for Tennis Elbow
- 99 Yoga Therapy for Carpal Tunnel Syndrome
- 100 Yoga Therapy for Heel Pain
- 101 Yoga Therapy for Repetitive Stress Injury102 Yoga Therapy for Rheumatoid Arthritis
- 103 Yoga Therapy for Fractures

Common musculoskeletal orthopedic problems are difficult to treat. Most of them are due to lifestyle problems and modern-day stress. Conventional modern medicine treatment for these problems is not very successful. This is where Yoga seems to play a big role in fulfilling this lacuna. This is the first time an entire series on yoga therapy for common orthopedic problems has been brought out and will certainly help people find a solution to their problems more effectively. This subseries, comprising 11 titles, should be of deep interest to all those practising yogic exercises to deal with common problems like backache, neck, knee and heel pain, tennis elbow, frozen shoulder, etc. In addition, these titles aim to serve as handy desk books for the clinicians who can advise their patients to get maximum benefit from yoga therapy in alleviating their suffering from diseases such as osteoporosis, rheumatoid arthritis or even painful fractures.

The Author

John Ebnezar MBBS, D'Ortho, DNB (Ortho), MNAMS (Ortho), PhD (Yoga), Sports Medicine (Australia), INOR Fellow (UK), DAc, DMT

is currently consulting orthopedic and spine surgeon, holistic orthopedic expert and sports specialist based in Bangalore. He was Senior Specialist, Victoria Hospital, Bangalore Medical College, Bangalore; Assistant Professor in Orthopedics, Devaraj Urs Medical College, Kolar, Karnataka; and postgraduate teacher at Bangalore Baptist Hospital, Airport Road, Bangalore.



He holds Guinness Book of World Records for the most number of books written by an individual in a single year and is • Former Vice-President, the Indian Orthopaedic Association; • President, Neuro-Spinal Surgeons Association of India (Karnataka); • CEO, Parimala Health Care Services, An ISO 9001:2008 Hospital, Bilekahalli, Bannerghatta Road, Bangalore; • Ebnezar Orthopedic Center, Bilekahalli, Bannerghatta Road, Bangalore; • Dr John's Orthopedic Clinic, near Reliance Mart, Arakere, BG Road, Bangalore; • Chairman, the Physically Handicapped and Paraplegic Charitable Trust of Karnataka® and Karnataka Orthopedic Academy®; • Founder President, Geriatric Orthopedic Society, Orthopedic Authors Association and All India Medical Authors Association; • President, Bangalore Holistic Academy; • President, Vaidya Kala Ranga, Bangalore; and • Secretary, SK Educational Society®.

CBS Publishers and Distributors

is a leading publisher and distributor of books in the fields of medical, dental, pharmaceutical sciences, allied health sciences and nursing. It publishes titles to serve the requirements of students, teachers, professionals and practitioners. The list of subjects under its medical and allied health sciences program is

- Medical Sciences
- Allied Health Sciences
- Dental Sciences
- Biomedical and related material sciences
- Pharmacology and related subjects
- Nursing and Patient Care
- Public Health and Community Medicine
- Health and Nutrition
- Physiotherapy
- Alternative Medicine

Besides the basic textbooks, it presents a variety of reference books, atlases, dictionaries and encyclopedias.

All the CBS publications are aimed at serving the communities of students, teachers, researchers and practitioners through attractive, well-produced and economically priced publications.

Potential authors are welcome to submit their proposals to the publishing department for fair consideration and attractive terms.

CBS Publishers & Distributors Pvt Ltd

CBS Plaza, 4819/XI Prahlad Street, 24 Ansari Road, Daryaganj, New Delhi 110 002, India. Ph: 23289259, 23266861/67 Fax: +91-11-23243014, Website: www.cbspd.com e-mail: delhi@cbspd.com; cbspubs@airtelmail.in

Branches

Bengaluru: Seema House 2975, 17th Cross, K.R. Road, Banasankari 2nd Stage, Bengaluru 560 070, Karnataka

Ph: 080-26771678/79 Fax: 080-26771680 e-mail: bangalore@cbspd.com

Bhuruk Prestige, Sr. No.- 52/12/2+1+3/2 Narhe, Haveli (Near Katraj-Dehu

Road Bypass) Pune - 411041, Maharashtra
Ph: 020-64704058/59 Fax: 020-24300160 e-mail: pune@cbspd.com

* Kochi: 36/14 Kalluvilakam, Lissie Hospital Road, Kochi 682 018, Kerala


Ph: 0484-4059061-65 Fax: 0484-4059065 e-mail: cochin@cbspd.com

Chennai: 20, West Park Road, Shenoy Nagar, Chennai 600 030, TN

Ph: 044-26260666, 26208620 Fax: 044-45530020 email: chennai@cbspd.com

JOHN EBNEZAR CBS | Handbooks in Orthopedics and Fractures

103 Titles in the Series



- I Orthopedic Trauma
- II Orthopedic Disease
- III Specific Orthopedic Problems
- IV Regional Orthopedic Problems
- V Orthopedic Injuries and Surgeries
- VI Practical Examination
- **VII Orthopedic Problems of Different Ages**
- **VIII Common Orthopedic Problems**
- IX Yoga Therapy in Common Orthopedic Problems


The series for the first time ever presents the entire field of orthopedics in nine subsections. From orthopedic injuries to common orthopedic problems, every topic is made available to a wide range of readers from undergraduate to postgraduate medical students, residents, orthopedic surgeons in practice, clinicians in other medical and surgical specialties, all the paramedical professionals including physiotherapists, as well as the common man interested in gaining knowledge. This is a novel attempt meant to bring orthopedics closer to humanity. The main aim of these books is to educate the class and the mass alike in preventing and understanding the various treatment options in orthopedics better. The yoga therapy subseries commands a special attention from the believers and practitioners of alternative systems of medicine.



CBS Publishers & Distributors Pvt Ltd
New Delhi • Bengaluru • Pune • Kochi • Chennai
www.cbspd.com

JOHN EBNEZAR CBS Handbooks in Orthopedics and Fractures

I Orthopedic Trauma



Sports

lniuries

General Fractures

- 1 General Principles of Fractures and Dislocations
- 2 Fracture Treatment Methods
- 3 Fractures and their Complications
- 4 Atypical Fractures

njuries of Upper Limb

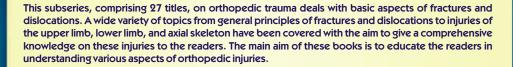
- 5 Injuries of Shoulder 6 Injuries of Arm
- 7 injuries of Elbow
- 8 Injuries of Forearm
- 9 Injuries of Wrist and Hand
- 10 Injuries of Distal Forearm and Wrist
- 11 Injuries of Hand
- 12 Injuries of Upper Limb

Injuries of Lower Limb


- 13 Injuries of Hip
- 14 Injuries of Femur
- 15 Injuries of Knee 16 Injuries of Knee and Leg
- 17 Injuries of Ankle and Leg
- 18 Injuries of Foot and Ankle
- 19 Injuries of Lower Limb

Injuries of Axial Skeleton

- 20 Injuries of Pelvis and Hip 21 Injuries of Spine
- 22 Injuries of Pelvis and Spine
- 23 Sports Injuries Volume I
- 24 Sports Injuries Volume II
- 25 Soft Tissue Problems in Orthopedics 26 Geriatric Trauma
- 27 Pediatric Trauma




II Orthopedic Disease



- 28 Congenital Orthopedic Problems
- 29 Developmental Orthopedic Problems
- 30 Metabolic Orthopedic Problems 31 Infective Orthopedic Problems
- 32 Disorders of Joints
- 33 Skeletal Tuberculosis
- 34 Inflammatory Orthopedic Problems 35 Degenerative Orthopedic Problems
- 36 Tumor Conditions in Orthopedics
- 37 Neuromuscular Disorders in Orthopedics


This subseries, comprising 10 titles, deals with various orthopedic diseases affecting mankind. A wide variety of problems from birth to bone tumors have been included in this series. These books aims to educate the readers about various orthopedic diseases from their presentation to the treatment.

IV Regional Orthopedic Problems



- 48 Regional Orthopedic Problems of Upper Limb
- 49 Regional Orthopedic Problems of Lower Limb 50 Regional Orthopedic Problems of Spine
- 51 Regional Orthopedic Problems of Hand
- In orthopedics, unlike other branches of medicine, there are a special set of problems other than the routine diseases that seem to affect regionwise. Regional problems of the upper limb, lower limb, spine and neck are seen in plenty even more than orthopedic diseases. From tennis elbow to calcaneal


VI Practical Examination



- 63 Long Cases in Practical Orthopedic Examination
- 64 Short Cases in Practical Orthopedic Examination
- 65 Viva Voce Examination: Typical X-Rays
- 66 Viva Voce Examination: Instruments and Implants 67 Viva Voce Examination: Prosthetics, Orthotics and
- 68 Viva Voce Examination: Ward Rounds, Specimen
- Slides and Spotters
- 69 Viva Voca Examination: Common OrthopedicSurgeries 70 Viva Voce in Practical Orthopedic Examination Volume I
- 71 Viva Voce in Practical Orthopedic Examination Volume II

This series is meant for both undergraduate medical and postgraduate orthopedics students appearing in their practical examinations. All aspects of the practical orthopedic examination are covered in this series. Students can refer to those books which they need instead of reading an entire book. Every aspect is covered and each book is uniquely presented. It helps a student sail through the examination with ease and confidence.

III Specific Orthopedic Problems



- 38 Orthopedic Problems of Spine 39 Orthopedic Problems of Neck
- 40 Orthopedic Problems of Hip
- 41 Orthopedic Problems of Knee
- 42 Orthopedic Problems of Foot
- 43 Orthopedic Problems of Shoulder
- 44 Orthopedic Problems of Elbow
- 45 Orthopedic Problems of Forearm 46 Orthopedic Problems of Wrist
- 47 Orthopedic Problems of Hand

Human musculoskeletal system is a huge arrangement. Every part of this system has its own peculiar problems. For the first time ever an attempt is made to present orthopedic problems of various regions in a comprehensive and interesting manner. Each book in the subseries of 10 titles deals with both traumatic and nontraumatic problems of specific regions of the body.

V Orthopedic Injuries and Surgeries

Injuries and Surgeries of Humerus

Upper Limb

spurs there are so many regional orthopedic problems which are very common. This subseries,

comprising 4 titles, deals with regional orthopedic problems of upper limb, lower limb, spine and hand.


- 52 Injuries and Surgeries of Humerus
- 53 Injuries and Surgeries of Forearm
- 54 Injuries and Surgeries of Hand and Wrist

Lower Limb

- 55 Injuries and Surgeries of Hip
- 56 Injuries and Surgeries of Femur
- 57 Injuries and Surgeries of Tibia
- 58 Injuries and Surgeries of Foot and Ankle
- 59 Common Surgeries of Spine
- **60** Interlocking Surgeries in Orthopedics 61 Arthroscopy
- **62** Arthroplasty

Surgeries always create fear in the minds of people. They do not have access to what happens within the four walls of the operation theatre. For the first time an attempt has been made to bring the enigmatic orthopedic surgeries closer to people in their reading rooms. They will now know what and how a surgeon deals with their bones and joints. The purpose of the books in these series is to educate the people and build a healthy and strong admiration and respect for the skills and stamina of their orthopedic surgeons in dealing with their problems.

VII Orthopedic Problems of Different Ages



- 72 Pediatric Orthopedic Problems
- 73 Adult Orthopedic Problems Volume I
- 74 Adult Orthopedic Problems Volume II
- 75 Adult Trauma Volume I
- 76 Adult Trauma Volume II 77 Adult Trauma Volume III
- 78 Geriatric Orthopedic Problems 79 Orthopedic Problems in Women Volume I
- 80 Orthopedic Problems in Women Volume II
- 81 Orthopedic Problems in Women Volume III 82 Orthopedic Problems of Public Health Importance Volume I
- 83 Orthopedic Problems of Public Health Importance Volume II
- 84 Orthopedic Problems of Public Health Importance Volume III 85 Orthopedic Problems of Public Health Importance Volume IV

Orthopedic problems affect the entire spectrum of human existence from a child to an elderly person. However, each one of them seems to have a unique set of orthopedic problems which have to be dealt differently by the orthopedic surgeons. This subseries, comprising 14 titles, makes an interesting presentation of various orthopedic problems unique to that particular group and divisions within the society. For the first time a reader gets to know what all problems could be seen in a particular group of